Times are challenging. We are sure you have some questions.



2020 Virtual Town Hall Meeting

CEO and General Manager David L. Gadis

welcome customers!



Welcome CEO and General Manager David L. Gadis

Remarks

Ward 4 Councilmember Brandon T. Todd

Overview CEO and General Manager David L. Gadis

Proposed Rates

CFO and Executive Vice President Matthew T. Brown





Overview

DC Water 2020 Virtual Town Hall Meeting





overview

Not for profit Ratepayer funded Governed by a 22 member regional Board of Directors

1,100 employees

let's talk

Service Area

DC residents and 21 million annual visitors are provided water and wastewater service. Also treat wastewater for 1.6 million people in neighboring jurisdictions, including Montgomery, Prince George's, Fairfax and Loudoun Counties.


let's talk Water Infrastructure


Half installed before 1940 Median age is 80 years old



Expected service life is 100-120 years











miles of interconnected pipes

let's talk Sewer Infrastructure

Median age is 90 years old



Expected service life is 110-120 years











Highlights

DC Water 2020 Virtual Town Hall Meeting





talk Highlights

let's

water purchased and pumped

billion gallons of



water main breaks repaired



Every home is different and you can check to see if you have lead service lines at **dcwater.com/leadmap**



There are zero lead water mains in the District



Annual water quality tests. Required household testing shows overall lead concentrations are at 2 ppb, far below EPA action level of 15 ppb.



In Ward 4, there are about 3,000 public lead service lines and 5,000 on the private side. DC Water provides free lead testing, filter kits after construction, and bilingual lead information. Learn more at **dcwater.com/lead**, and our replacement programs at **dcwater.com/replacelead**.

billion gallons of wastewater treated at Blue Plains



million KWH of clean, sustainable energy produced, enough to satisfy ¼ of the demand at Blue Plains



gallons (90%) of combined sewage and 3,800 tons of trash and debris captured that otherwise would have overflowed into the Anacostia River

3

customers were provided with financial assistance





apprentices selected for the new Apprenticeship Program, which prepares District residents for careers at DC Water



(Bottom) Celebrated the first anniversary of the CEO's Stakeholder Alliance



(Right) Worked closely with the Office of the People's Counsel (OPC)



awarded in contracts to certified businesses in the District



DC Water 2020 Virtual Town Hall Meeting





let's talk COVID-19



- 1. Water Plays a Critical Role in Protecting Public Health
- 2. Wanted to Ensure Everyone had Access to Clean Water
 - First local utility to suspend disconnections for non-payment.
 - Also suspended late payments.
 - Restored service for customers previously disconnected.
- 3. Partnered with the District to Offer More Financial Relief to Customers
- 4. Essential Service Continue to Serve Our Customers





5. Concern for the Safety of Our Staff

- Expanded telework for everyone who could work from home.
- Switched to rotating shifts for work crews.
- Suspended non-emergency in-home visits.

6. Significant Financial Impact

- Water consumption is down 9% overall.
- Decrease in customer payments.
- Impact estimated at 5% of FY2020 revenues.
- Continue to assess impact on future revenues.

7. Belt Tightening – Immediate Steps to Curtail Spending

- Restricted hiring except for critical vacancies.
- Worked with departments to prioritize expenditures where possible.
- Prioritizing capital program to pause projects if necessary to align with revenue.



Rates and Fees

DC Water 2020 Virtual Town Hall Meeting







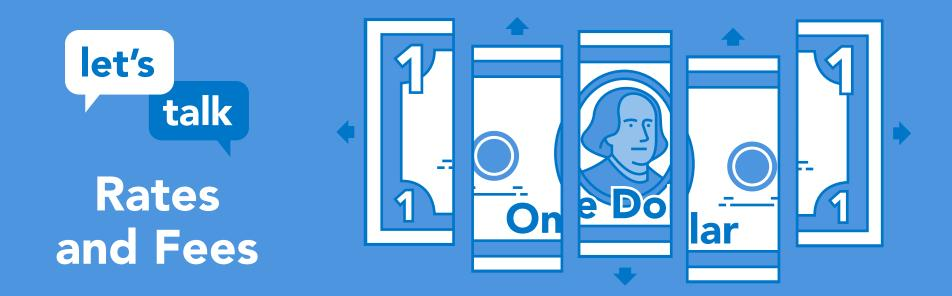
Overview of Rate and Fees Proposals

- The average household increase will be about 6.6% this October (FY2021) and 6.7% in a year (FY2022). That is about a \$7 monthly increase on the average residential bill.
- DC Water had previously estimated that these increases would be higher (8.1% in FY2021 and 6.9% in FY2022).
- We refinanced some debt and controlled the growth of operating costs.



Overview of Rate and Fees Proposals

- We also plan to make withdrawals from the Rate Stabilization Fund over the next two years to benefit customers.
- Continue the "shift" of Clean Rivers program costs from the impervious area charge to the volumetric rate that began this year.
- There is also a proposed adjustment to the metering fee.




Where will the Money Go?

- To fully fund the Clean Rivers Program.
- Make the Customer Assistance Program Two (CAP2) permanent and expand CAP benefits (Customers who are eligible for CAP could see their bills decrease next year).
- Invest in the Apprenticeship Program to support fifteen entry level positions for DC residents.



Where will the Money Go?

- Double our investment in water and sewer infrastructure by FY 2027.
- Water: increasing replacement of small diameter water mains from 11 miles per year to 16.5 miles per year. Will help reduce water main breaks and improve water quality and fire protection.
- Sewer: increasing rehabilitation of local sewers from 6 miles per year to 26 miles per year. Will help reduce sewer overflows and basement backups.



Where will the Money Go?

- Continue to operate the world's largest advanced wastewater treatment plant and meet permit requirements, improving water quality and protecting our environment.
- Increase funds for fleet purchases to ensure crews have the equipment they need.

FY 2020 – FY 2022 Retail Rates and Fees

per 1 Ccf (748 gallons)	Approved (FY 2020)	Proposed (FY 2021)	Proposed (FY 2022)
dce Water Rate	(1 + 2020)	(, , , 2021)	(1 + 2022)
Residential (0-4Ccf Lifeline Rate)	\$3.06	\$3.49	\$3.63
Residential (greater than 4Ccf)	\$4.10	\$4.50	\$4.74
Multi-Family / DC Housing	\$3.54	\$3.96	\$4.15
Non-Residential	\$4.25	\$4.65	\$4.91
dce Sewer Rate			
Residential, Multi-Family, Non-Residential	\$8.89	\$9.77	\$10.64
PILOT Fee (Payment-in-Lieu of Taxes)			
Residential, Multi-Family, Non-Residential	\$0.51	\$0.54	\$0.56
Right-of-Way Fee (ROW)			
Residential, Multi-Family, Non-Residential	\$0.19	\$0.19	\$0.19

FY 2020 – FY 2022 Retail Rates and Fees

per ERU (Equivalent Residential Unit)	Approved (FY 2020)	Proposed (FY 2021)	Proposed (FY 2022)
dcé Clean Rivers Impervious Area Charge (IAC)			
Residential, Multi-Family, Non-Residential	\$20.94	\$19.52	\$18.40
Stormwater Fee			
Residential, Multi-Family, Non-Residential	\$2.67	\$2.67	\$2.67
by meter size			
dc Customer Metering Fee			
Residential (based on 5/8" meter)	\$3.86	\$4.96	\$7.75
Multi-Family, Non-Residential	waries by meter size		
dc Water System Replacement Fee			
Residential (based on 5/8" meter)	\$6.30	\$6.30	\$6.30
Multi-Family, Non-Residential	varies by meter size		

Proposed Average Monthly Residential Water and Sewer Bill

(based on 5.42 Ccf <u>consum</u>ption or 4,054 gallons)

		Current (FY 2020)	Proposed (FY 2021)	Proposed (FY 2022)
dc	Water / Sewer Retail Rates	\$66.25	\$73.30	\$78.92
DC Water	Clean Rivers IAC	\$20.94	\$19.52	\$18.40
Rates,	Customer Metering Fee	\$3.86	\$4.96	\$7.75
Fees and Charges	Water System Replacement Fee	\$6.30	\$6.30	\$6.30
3	DC Water Subtotal	\$97.35	\$104.08	\$111.37
* * *	PILOT	\$2.76	\$2.93	\$3.04
District of	Right-of-Way Fee	\$1.03	\$1.03	\$1.03
Columbia	Stormwater Fee	\$2.67	\$2.67	\$2.67
Charges	District Subtotal	\$6.46	\$6.63	\$6.74
	Total Bill	\$103.81	\$110.71	\$118.11
	Total Bill Percent Increase	5.2%	6.6%	6.7%

Or, by taking full advantage of the Lifeline Rate and reducing consumption to 4 Ccfs, this Total Bill would decrease by approximately **19%**

Customer Assistance Programs (CAP)

CAP

Provides a discount on the first 400 cubic feet (3,000 gallons) of water, sewer, PILOT and ROW services used each month. Eligible households will receive a 75 percent reduction in the monthly CRIAC fee and a Water Service Replacement Fee waiver. The monthly discount is approximately \$77 a month.

CAP 2

Provides a discount on the first 300 cubic feet (2,250 gallons) of water and sewer services used each month (with the exception of PILOT and ROW fees) and a 50 percent reduction in the monthly CRIAC fee. The monthly discount is approximately \$50 a month.

CAP 3

Provides a discount of 75 percent off of the monthly CRIAC. The monthly discount is approximately \$15 a month.

Customer Assistance Programs (CAP)

Emergency Residential Relief Program

Eligible households may receive bill assistance up to \$2,000 as a one-time emergency benefit.

S.P.L.A.S.H. (Serving People By Lending A Supporting Hand)

Provides one-time assistance. Administered by Greater Washington Urban League. Funded by donations from customers, community and DC Water employees.

Nonprofit Relief Program

Assists eligible organizations with Clean Rivers Impervious Area Charge (CRIAC). Participants can receive credits of up to 90 percent of the CRIAC portion of their water bill.

For more information and to apply, visit dcwater.com/CAP

Proposed Average Monthly (ba Residential Water and Sewer Bill con

(based on 5.42 Ccf consumption or 4,054 gallons)

Customer Assistance Program

	Current (FY 2020)	Proposed (FY 2021)	Proposed (FY 2022)
Less: CAP Discount (4 Ccf per month)	(\$50.60)	(\$55.96)	(\$60.08)
Water System Replacement Fee (WSRF)	(\$6.30)	(\$6.30)	(\$6.30)
Clean Rivers (IAC)	(\$10.47)	(\$14.64)	(\$13.80)
Total Amount Appearing on Bill	\$36.44	\$33.81	\$37.93
Increase / Decrease over prior year	\$0.90	(\$2.63)	\$4.12
CAP Discount Percent of Total	-64.9%	-69.5%	-67.9%

Proposed Average Monthly(based on 5.42 CcfResidential Water and Sewer Billconsumption or 4,054 gallons)

Customer Assistance Program 2

Current Proposed Proposed (FY 2020) (FY 2021) (FY 2022)

Less: CAP2 Discount (3 Ccf per month)	(\$35.85)	(\$39.78)	(\$42.81)
Clean Rivers (IAC) - 50% discount on CRIAC	(\$10.47)	(\$9.76)	(\$9.20)
Total Amount Appearing on Bill	\$57.49	\$61.17	\$66.10
Increase / Decrease over prior year	\$2.27	\$3.68	\$4.93

Proposed Average Monthly(based on 5.42 CcfResidential Water and Sewer Billconsumption or 4,054 gallons)

Customer Assistance Program 3

	Current	Proposed	Proposed
	(FY 2020)	(FY 2021)	(FY 2022)
Less: CAP3 Discount Clean Rivers (IAC) 75% discount on CRIAC	(\$15.71)	(\$14.64)	(\$13.80)
Total Amount Appearing on Bill	\$88.10	\$96.07	\$104.31
Increase / Decrease over prior year	\$6.65		\$8.24
CAP Discount Percent of Total	-15.1%		-11.7%

More Resources

Go to **serviceinfo.dcwater.com/comparison** to estimate the impact the proposed rates will have on your bill.

DC Water continues to work to increase transparency in ratemaking. For more information, please see **www.dcwater.com/ratemaking-process**.

questions? answers!



Board of Directors Public Hearing

Wednesday, August 5, 2020 at 6:30 p.m. DC Water Headquarters • 2nd Floor Board Room 1385 Canal Street, SE • Washington, DC 20003

If you would like to present testimony at the hearing, please provide your name, address, telephone number and name of the organization (if any) by calling 202-787-2330 or emailing the request to **Lmanley@dcwater.com** no later than 5:00pm Monday, August 3, 2020. Other persons wishing to present testimony may testify after those on the witness list. Persons making presentations are urged to address their statements to relevant issues. If you are not able to participate, you can submit comments on the rate proposals at **Lmanley@dcwater.com**.

