

### DISTRICT OF COLUMBIA WATER AND SEWER AUTHORITY

#### **Board of Directors**

DC Retail Water and Sewer Rates Committee

Tuesday September 27, 2016

9:00am

#### 7. Adjournment

#### FOLLOW-UP-ITEMS - DC Retail Water and Sewer Rates Committee Meeting (June 28, 2016)

- In the resolution section NOW THEREFORE BE IT RESOLVED THAT, add a numerical comment that the DC Retail Water and Sewer Rates Committee asked the Finance Committee to evaluate the proper steps to make sure that an expansion of the CAP program could be financially undertaken with reserved cash or RSF. (Mr. Hawkins) Status: Complete
- 2. Board requests the F&B Committee to consider the RRC's recommendations regarding the use of net surplus funds for FY 2016 to: a) hold all or a portion of the funds in cash; or b) authorize use of all or a portion of the funds to lessen impacts of the escalating CRIAC fees; or c) designate all or a portion of the funds to increase funding for PAYGO capital funding. (Mr. Hawkins) Status: Complete

<sup>\*</sup> The DC Water Board of Directors may go into executive session at this meeting pursuant to the District of Columbia Open Meetings Act of 2010, if such action is approved by a majority vote of the Board members who constitute a quorum to discuss: matters prohibited from public disclosure pursuant to a court order or law under D.C. Official Code § 2-575(b)(1); contract negotiations under D.C. Official Code § 2-575(b)(4); collective bargaining negotiations under D.C. Official Code § 2-575(b)(5); facility security under D.C. Official Code § 2-575(b)(8); disciplinary matters under D.C. Official Code § 2-575(b)(10); proprietary matters under D.C. Official Code § 2-575(b)(11); decision in an adjudication action under D.C. Official Code § 2-575(b)(13); civil or criminal matters where disclosure to the public may harm the investigation under D.C. Official Code § 2-575(b)(14), and other matters provided in the Act.

Attachment A



2016 Potomac Interceptor Cost of Service Study and Rate Update

District of Columbia Water and Sewer Authority

# DC Retail Water and Sewer Rates Committee Meeting

**September 27, 2016** 



### Agenda

- 1. Background
- 2. Objectives and Methodology
- 3. Study Results
- 4. Explanation of Significant Rate Changes
- 5. Recommendations

# **Background**

- ➤ The 86<sup>th</sup> U.S. Congress authorized the design and construction of the Potomac Interceptor (PI) on June 12, 1960
- DC Water charges the "PI Customers" (Dulles, National Park Service (NPS), Navy, Vienna) for wholesale wastewater treatment services pursuant to separate but similar Agreements signed in the 1960s
  - These PI Customer Agreements are separate from the IMA agreements and the Loudoun County Sanitation Authority Agreement no duplication of cost recovery
  - Under the Agreement, the PI Customers' rates are to be adjusted periodically (three year or greater intervals)
  - Charges are based on a proportionate allocation of capital and operating costs and are to be recovered through a rate per million gallons of wastewater flow
  - PI Customers are billed quarterly, based on measured flow

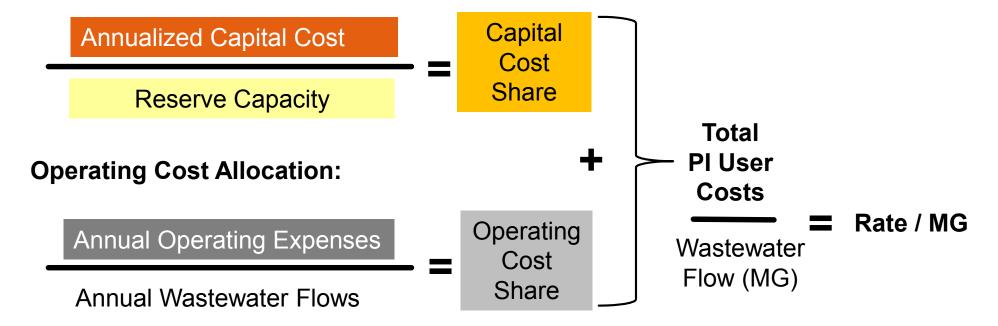
# Objectives and Methodology

# **Study Objectives**

- Determine costs of providing services to the Potomac Interceptor (PI) Customers
  - True-Up for FY 2014 through 2016
  - Estimate costs of services and PI Customer flows for FY 2017 through 2019
  - Establish a rate for cost recovery for the FY 2017 through2019

# **Cost of Service Methodology**

#### **Capital Cost Allocation:**



# True-up and Cost of Service Study Results

# Operating Expenses Eligible for Inclusion in the PI Cost of Service

- Eligible operating costs are those related to:
  - Wastewater treatment O&M
  - Maintenance Services
  - Sewer Services
  - Distribution and Conveyance System
  - Administration

Description	FY 2015 Actual	FY 2015 Eligible %	FY 2015 Eligible \$
Operations			
WWT Operations	\$73,078	95.0%	\$69,424
WWT - Process Engineering	7,030	95.0%	6,679
Maintenance Services	18,902	94.0%	17,768
Water Services	21,974	0.0%	-
Sewer Services	13,978	0.5%	70
Customer Service	17,009	0.0%	-
DDCS	45,543	12.5%	5,693
Engineering & Tech	23,040	0.0%	-
Clean Rivers	2,487	0.0%	-
Permit Operations	<u>2,075</u>	0.0%	
Subtotal Operations	\$225,116		\$99,633
Administration	\$65,916		\$19,927
WSSC Biosolids	\$2,730		\$2,730
Total (in \$000s)	\$293,762		\$122,290

# Capital Expenses Eligible for Inclusion in the Pl Cost of Service

- Beginning in 2012 and 2013, there was a significant rise in eligible capital costs, such as:
  - Nitrogen and biosolids projects at the WWTP
  - Tunnel / dewatering pump station projects

Fiscal	Potomac		Blue Plains	Montgomery County Composting	Common to All	
Year	Interceptor	Potomac PS	WWTP	Facility	CSO-Related	Sewers
	~ A portio	n or costs from	1985 to 2010 also	eligible, but no	tsnown here ~	
2011	\$ -	\$ -	\$125,879,000	\$ -	\$ 4,866,549	\$ 6,169,651
2012	-	-	253,305,000	-	5,987,308	6,683,662
2013	-	-	309,897,429	-	13,531,218	36,059,222
2014	-	_	315,943,137	-	19,918,688	20,098,132
2015	-	_	192,476,210	-	14,129,533	18,692,148
2016*	-		169,632,108	-	22,663,506	14,995,187

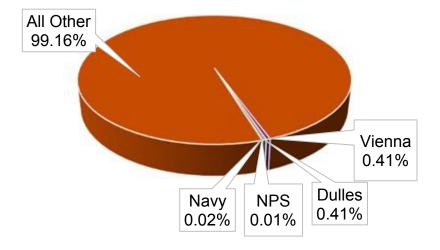
<sup>\*</sup>Estimated.

### **Cost Share Basis**

#### **Capital Cost Allocation:**

Reserve Capacity Share

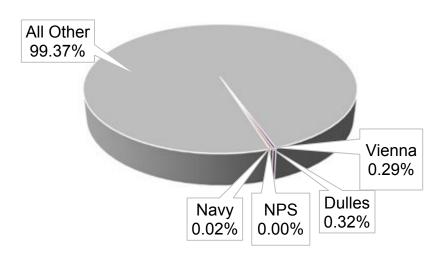
# Capacity Share for Blue Plains WWTP



#### **Operating Cost Allocation:**

**Annual Wastewater Flow Share** 

#### FY2015



# FY2014-FY2016 True-up Evaluation Results

Description	Vienna	Dulles	NPS	Navy
FY2014 (Actual)				
Recoverable Costs	\$1,097,182	\$805,982	\$23,384	\$48,706
Amount Paid	1,089,914	823,819	29,682	53,112
Difference	\$7,267	(\$17,837)	(\$6,299)	(\$4,406)
FY2015 (Actual)				
Recoverable Costs	\$1,180,321	\$821,172	\$24,513	\$51,590
Amount Paid	1,151,459	726,327	29,382	52,394
Difference	\$28,863	\$94,845	(\$4,869)	(\$804)
FY2016 (Estimate)				
Recoverable Costs	\$1,248,550	\$892,238	\$25,846	\$55,112
Amount Estimated to be Paid	1,141,950	726,232	29,532	52,560
Difference	\$106,599	\$166,007	(\$3,686)	\$2,552
Total Underpayment (Overpayment)	\$142,729	\$243,015	(\$14,853)	(\$2,658)

# WASTEWATER RATE PROJECTIONS (FY2017-FY2019)

# FY2017 – 2019 Projected Rates

Description	Vienna	Dulles	NPS	Navy
Estimated Cost of Service				
FY2017	\$1,203,467	\$1,243,527	\$22,290	\$60,602
FY2018	1,240,497	1,287,232	22,979	62,377
FY2019	<u>1,247,665</u>	1,301,326	23,069	<u>62,759</u>
Total (FY2017-FY2019)	\$3,691,629	\$3,832,084	\$68,339	\$185,738
FY2014-FY2016 True-Up Adjustment	142,729	<u>243,015</u>	(14,853)	<u>(2,658)</u>
Total after True-Up Adjustment	\$3,834,359	\$4,075,099	\$53,486	\$183,080
Rate Calculation for FY2017-FY2019				
Total after True-Up Adjustment	\$3,834,359	\$4,075,099	\$53,486	\$183,080
Projected Flows FY2017-2019 (MG)	923.09	1,044.63	13.70	54.75
Projected Rate (per MG)	\$4,153.85	\$3,901.00	\$3,904.14	\$3,343.92
Rate Adjustment for FY2017-FY2019				
Current Rate (per MG)	\$3,729.00	\$2,158.00	\$6,467.00	\$2,880.00
Increase (Decrease)	\$424.85	\$1,743.00	(\$2,562.86)	\$463.92
Increase (Decrease) %	11%	81%	-40%	16%

# FY2017 – 2019 Projected Rates

- Inclusion of prior period true-up adjustments in the projected rates contributes to significant rate variability
- Excluding them will stabilize the rate adjustments

	Wastewater Rates (\$ per MG)			
Description	Vienna	Dulles	NPS	Navy
Estimated Rate for 2017-2019 (Incl. 2014-2016 True-Up Adjustment)	\$4,154	\$3,901	\$3,904	\$3,344
Estimated Rate for 2017-2019 (Excl. 2014-2016 True-Up Adjustment)	\$3,999	\$3,668	\$4,988	\$3,392
Calculated Actual Rate for 2014-2016 (Excl. 2010-2013 True-Up Adjustment)	\$3,705	\$3,334	\$4,516	\$3,111
Difference	8%	10%	10%	9%
Annualized Difference	2.6%	3.3%	3.5%	3.0%

# FY2017 – 2019 Projected Rates

### Projected Rates With and Without the Prior Period True-up Adjustment

Description	Vienna	Dulles	NPS	Navy
Current Rate (per MG)	\$3,729.00	\$2,158.00	\$6,467.00	\$2,880.00
Rates for FY2017-FY2019 (with True-U	p Adjustment)			
Projected Rate (per MG)	\$4,153.85	\$3,901.00	\$3,904.14	\$3,343.92
Increase (Decrease) \$	424.85	1,743.00	(2,562.86)	463.92
Increase (Decrease) %	11%	81%	-40%	16%
Rates for FY2017-FY2019 (without True	e-Up Adjustment)			
Projected Rate (per MG)	\$3,999.23	\$3,668.37	\$4,988.32	\$3,392.47
Increase (Decrease) \$	270.23	1,510.37	(1,478.68)	512.47
Increase (Decrease) %	7%	70%	-23%	18%

# **Payment Options**

- > 2016 PI COS study includes enhancement of payment options:
  - ➤ The cost recovery rates for FY 2017 FY 2019 calculated:
    - 1. By including the prior period true-up adjustments; and
    - Without applying the prior period true-up adjustment. The one-time true-up (over/underpayment) for FY 2014 - FY 2016 will be credited/debited in FY 2017
- PI COS was circulated to the PI Customers for review / comments and providing their preferred payment option
- Payment option preferred by PI customers:

PI Customers	Option
Dulles	2
Navy	1
NPS	2
Vienna	1

# Recommendations

### Recommendations

- Consider excluding prior year true-up amounts from the rate projections and handle separately
- Adopt proposed rates
  - Effective from October 1, 2016 to September 30, 2019
- Monitor billed vs. actual cost annually
  - Track differences and where substantial, inform the affected PI customers

#### **Attachment B**

FY 2016 Completed Committee Workplan						
Objective/Activities/Task	Objective/Activities/Task Date of Activity Completed Responsible Department					

Develop Realistic Retail Rate			
Revenue Projections and Alternative			
Retail Revenue Sources			
a. Propose and establish Retail			Rates and Revenue
Rates in FY 2017 & FY 2018	Navarahar 5, 2045		
i. FY 2017 & FY 2018 Budget	November 5, 2015		
presentation to Board ii. RRC recommended proposed	November 17, 2015	1	
FY 2017 & FY 2018 rates	14070111001 17, 2013	V	
iii. Board approved proposed FY	December 3, 2015	.1	
2017 & FY 2018 rates	300030. 0, 20.0	N N	
iv. Published Proposed Rates in DCMR	January 1, 2016	√	General Counsel
v. Public Outreach	April 2016	1	External Affairs
vi. Public Hearing	May 11, 2016	\ ./	Board Secretary
vii. FY 2017 & FY 2018 Rate	June 9, 2016	1	
Proposal special committee		V	
meeting			
viii. Public comment period ends	June 13, 2016	V	
ix. RRC final recommendation to approve FY 2017 & FY 2018 rates	June 28, 2016	V	
x. RRC propose recommendation	June 28, 2016	-1	
for expansion of CAP to CRIAC,	0 0	V	
review impact of CRIAC on			
various customer segments,			
focus efforts on employment			
opportunities for District			
residents through Water Works			
program, and work to reduce FY			
2018 rate increase below 5%	h.h. 7, 2040		
xi. Board Approved FY 2017 & FY2018 rates	July 7, 2016	√	
xii. Published Final Rates in	July 22, 2016	$\checkmark$	General Counsel
DCRegister		·	

Alternative Charges (Carry over item from FY 2015)			
a. System Availability Fee (SAF)			Rates and Revenue
<ol> <li>i. Mgt. recommended proposed</li> </ol>	December 18, 2015	$\checkmark$	
System Availability Fee			
ii. BOD approved SAF NOPR	January 7, 2016	$\sqrt{}$	
iii. Published SAF NOPR in DC Register	January 22, 2016	V	General Counsel
iv. Public outreach	January 22, 2016	V	External Affairs
v. Public comment period	Jan. 22 – Feb. 22, 2016	Ì	
		`	

EV 2040 Q					
FY 2016 Completed Committee Workplan					
Objective/Activities/Task	Date of Activity	Completed	Responsible Department		
Alternative Charges (Carry over item from FY 2015), Continued					
vi Published SAF notice of extension of public comment	March 4, 2016	V	General Counsel		
period in DC Register vii. Public outreach period extended viii. Public comment period extended ix. RRC reviewed comments and made recommendation on SAF	Feb. 22 – Mar. 11, 2016 Feb. 22 – Mar. 11, 2016 April 26, 2016	√ √ √	External Affairs		
x. BOD approval of SAF NOFR xi. Published SAF NOFR in DC	May 5, 2016 June 17, 2016	√ √	General Counsel		
Register xii. Go-live	January 1, 2018				
			1		
3. Delinquent Accounts					
a. Soldiers Home Negotiations	Monthly, as needed		General Counsel		
4. Water System Replacement Fee					
a. Evaluate data on the 1,500	February 23, 2016	√ √	Customer Service/		
residential customers with 1.5" meters including how many have fire suppression meters and reassess the WSRF in FY 2016.	April 26, 2016	٨	Permitting		
5. Potomac Interceptor Cost of Service					
a. Potomac Interceptor Cost of Service (FY 2017 – FY 2019 rates are proposed)	September 27, 2016	√	Rates & Revenue		
	1				
6. Strategic Plan					
a. Develop Alternative Revenue Sources and Achieve Realistic Revenue Projections (DC Water Strategic Plan Framework) i. Identify and evaluate potential revenue generating initiatives annually	On-going updates to Committee	V	Rates and Revenue		


#### **Attachment B**

FY 2016 Completed Committee Workplan					
Objective/ <i>Activities</i> /Task	Date of Activity	Completed	Responsible Department		
7. Expand CAP to Include CRIAC Credit					
a. Evaluate expansion of CAP to include CRIAC credit retroactive to October 1, 2016			Rates & Revenue Budget & Finance		
<ul> <li>i. F&amp;B Committee recommend proposed CAP credit for CRIAC to eligible customers</li> </ul>	September 27, 2016	√			
ii. Board approval to expand CAP credit for CRIAC	October 6, 2016				
iii. Publish NOPR to expand CAP credit in DC Register	October 21, 2016		General Counsel		
iv. F&B final recommendation on proposed CRIAC credit	December 16, 2016				
v. Board approval of CRIAC credit for CAP customers	January 5, 2017				
vi. Publish final NOFR to expand CAP credit for CRIAC in DC Register	January 20, 2017		General Counsel		
vii. Go-Live	January 20, 2017 (retroactive to October 1, 2016)				

#### **Attachment C**

FY 2017 Proposed Committee Workplan				
Objective/ <i>Activities</i> /Task	Date of Activity	Completed	Responsible Department	
Expand CAP to Include CRIAC Credit				
a. Evaluate expansion of CAP to include CRIAC credit retroactive to October 1, 2016 i. F&B Committee recommend	September 27, 2016	√	Rates & Revenue Budget & Finance	
proposed CAP credit for CRIAC to eligible customers		V		
ii. Board approval to expand CAP credit for CRIAC	October 6, 2016			
iii. Publish NOPR to expand CAP credit in DC Register	October 21, 2016		General Counsel	
iv. F&B final recommendation on proposed CRIAC credit v. Board approval of CRIAC credit	December 16, 2016 January 5, 2017			
for CAP customers	January 3, 2017			
vi. Publish final NOFR to expand CAP credit for CRIAC in DC Register	January 20, 2017		General Counsel	
vii. Go-Live	January 20, 2017 (retroactive to October 1, 2016)			
		·		
Conduct a Review of the Impact of the CRIAC on Various Customer Segments				
a. Conduct a review of the impact of the CRIAC on various customer segments including low-income customers who do not qualify for CAP, non-profit organizations and small businesses owners			Rates and Revenue	
i. CRIAC overview to RRC	TBD			
	<u> </u>	1		
3. Delinquent Accounts				
a. Soldiers Home Negotiations	Monthly, as needed		General Counsel	
	ı			
Retail Rates Committee Review on Rate Setting Policy				
a. Retail Rates Committee's Review of Rate Setting Policy	TBD		Rates and Revenue	

FY 2017 Proposed Committee Workplan				
Objective/Activities/Task	Date of Activity	Completed	Responsible Department	
5. Alternative Charges				
System Availability Fee (SAF)     Go-live	January 1, 2018		Permits	
6. DCGIS FY 2014 Flyover	Ī			
·	Optobor 25, 2016		Customer Comice	
a. Update Committee on FY 2014 Flyover	October 25, 2016		Customer Service	
7. Independent Consultant Reports				
a. Renewal & Replacement Reserve Study	April 2017		Rates and Revenue	
b. Operating Reserve Study	April 2017			



#### Attachment D

# D.C. WATER AND SEWER AUTHORITY BOARD OF DIRECTORS RETAIL WATER & SEWER RATES COMMITTEE MEETING

### TUESDAY, October 25, 2016; 9:30 a.m. AGENDA

Call to Order Committee Chairman

Monthly Updates Chief Financial Officer

Committee Workplan Chief Financial Officer

Other Business Chief Financial Officer

Agenda for November 15, 2016 Committee Meeting Committee Chairman

**Adjournment** 

<sup>\*</sup>Detailed agenda can be found on DC Water's website at www.dcwater.com/about/board\_agendas.cfm