

DISTRICT OF COLUMBIA WATER AND SEWER AUTHORITY


Board of Directors

DC Retail Water and Sewer Rates Committee

Tuesday July 22, 2014

9:30am

1. Call to OrderAlan Roth	ı, Chairman
2. FY 2015 Management Recommendation on Retail Rates	Mark Kim
 3. Action Items FY 2015 Rates & Fee Changes (Effective October 1, 2014) a) Approval of proposed volumetric Retail Water rate b) Approval of proposed volumetric Retail Sewer rate c) Approval of proposed Clean Rivers Impervious Surface Area Charge d) Approval of proposed Payment-in-Lieu of Taxes fees 	Mark Kim
4. DC Retail Water and Sewer Rates Committee Workplan	Mark Kim
5. Other Business	Mark Kim
6. Executive Session	
7. Agenda for September 23, 2014 Committee MeetingAlan Roth	ı, Chairman
8. Adjournment	
FOLLOW-UP-ITEMS – DC Retail Water and Sewer Rates Committee Meeting (March 25	, 2014)
No follow-up items	



Management Recommendation FY 2015 Retail Rate and Fee Proposal

Presentation to:

DC Water Retail Water and Sewer Rates Committee

Mark Kim, Chief Financial Officer

July 22, 2014




water is life FY 2015 Retail Rates and Fees Recommendation

☐ Summary of management recommendations:

	FY 2014 Rates	FY 2015 Recommended Rates	Increase (\$)	Increase (%)
Water (Ccf)	\$3.61	\$3.88	\$0.27	7.5%
Sewer (Ccf)	\$4.41	\$4.74	\$0.33	7.5%
CRIAC (ERU)	\$11.85	\$16.75	\$4.90	41.4%
PILOT (Ccf)	\$0.53	\$0.61	\$0.08	15.0%
ROW ⁽¹⁾ (Ccf)	\$0.17	\$0.17	-	-


⁽¹⁾ There is no increase in the Right-of-Way fee, which remains same at \$0.17 per Ccf, {\$0.22 per 1,000 gallons}



Average Residential Customer Monthly Bill

	F	FY 2014	R	ecommended FY 2015	FY 2014 vs FY 2015 (\$)	FY 2014 vs FY 2015 (%)
DC Water and Sewer Retail Rates (Ccf), (1)	\$	53.65	\$	57.67	\$ 4.02	7.5%
DC Water Clean Rivers IAC (ERU)		11.85		16.75	4.90	41.4%
DC Water Customer Metering Fee		3.86		3.86	-	-
Subtotal DC Water Rates & Charges	\$	69.36	\$	78.28	\$ 8.92	12.9%
District of Columbia PILOT (Ccf), (1)		3.55		4.08	0.53	14.9%
District of Columbia Right-of-Way Fee (Ccf), (1)		1.14		1.14	-	-
District of Columbia Stormwater Fee (ERU), (2)		2.67		2.67	-	-
Subtotal District of Columbia Charges	\$	7.36	\$	7.89	\$ 0.53	7.2%
Total Amount Appearing on DC Water Bill	\$	76.72	\$	86.17	\$ 9.45	12.3%

- (1) Assumes average monthly consumption of 6.69 Ccf, or (5,004 gallons)
- (2) District Department of the Environment stormwater fee of \$2.67 effective November 1, 2010




Average CAP Residential Customer Monthly Bill

		FY 2014	Re	commended FY 2015
DC Water Retail Retay (Cof) (1)	\$	53.65	\$	57.67
DC Water Retail Rates (Ccf), (1)	Ф	55.65	Ф	57.67
DC Water Clean Rivers IAC (ERU)		11.85		16.75
DC Water Customer Metering Fee		3.86		3.86
Subtotal DC Water Rates & Charges	\$	69.36	\$	78.28
District of Columbia PILOT (Ccf), (1)		3.55		4.08
District of Columbia Right-of-Way Fee (Ccf), (1)		1.14		1.14
District of Columbia Stormwater Fee (ERU), (3)		2.67		2.67
Subtotal District of Columbia Charges	\$	7.36	\$	7.89
Total Amount	\$	76.72	\$	86.17
Less: CAP Discount (4 Ccf per month) (1), (2)	\$	(34.88)	\$	(37.60)
Total Amount Appearing on DC Water Bill	\$	41.84	\$	48.57
CAP Customer Discount as a Percent of Total Bill		-45.5%		-43.6%

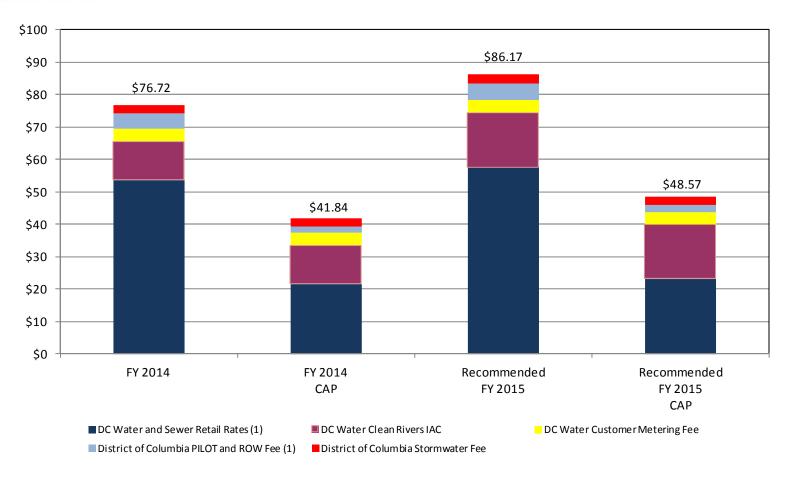
(1) Assumes average monthly consumption of 6.69 Ccf, or (5,004 gallons)

(2) Extension of CAP program in FY 2011 to first 4 Ccf of PILOT and ROW

(3) District Department of the Environment stormwater fee of \$2.67 effective November 1, 2010



Average Residential & CAP Customer Monthly Bill



- 1. Assumes average monthly consumption of 6.69 Ccf (approximately 5,000 gallons)
 - FY 2015 rate per gallon is \$0.01(water and sewer rates only)







(\$ 0	00's)			
	FY 2014	FY 2015	FY 2015	Increase/
	Revised	Approved	Revised	(Decrease)
Personnel Services	\$ 119,765	\$ 135,544	\$ 135,544	\$ -
Contractual Services	76,043	76,944	76,944	-
Water Purchases	27,991	28,831	28,831	-
Chemicals and Supplies	30,909	36,187	36,187	-
Utilities	30,714	30,416	30,416	-
Small Equipment	993	1,028	1,028	-
Subtotal O&M Expenditures	\$ 286,416	\$ 308,950	\$ 308,950	\$ -
Debt Service	130,120	160,264	160,264	-
Cash Financed Capital Improvements	-	20,058	20,058	-
Payment in Lieu of Taxes	20,081	21,587	21,587	-
Right of Way	5,100	5,100	5,100	-
Subtotal Debt Service & PILOT/ROW	\$ 155,301	\$ 207,009	\$ 207,009	\$ -
Total O&M Expenditures	\$ 441,717	\$ 515,959	\$ 515,959	\$ -
Personnel Services charged to Capital Projects	(12,960)	(17,266)	(17,266)	-
Total Net Operating Expenditures	\$ 428,757	\$ 498,693	\$ 498,693	\$ -

Operating Expenditure Budget - \$516.0M

Remains at the Board-approved level with reallocations for projected departmental personnel costs 7



Recommendations for FY 2014 Projected water is life Cash Surplus

- Increase refund to wholesale customers by \$0.4M
- Transfer \$7.7M to PILOT Reserve
- Transfer \$1.275M to ROW Reserve in the Fourth Quarter 2014 for a total of \$5.1M
- Increase contribution to PAYGO by \$0.6M
- Maintain working capital of \$16M above the O&M Reserve

Cash Basis (\$ in	millions)				
,		FY 2014		FY 2014	VA	RIANCE
		REVISED	PI	ROJECTION		\$
Beginning Cash Balance	\$	141.5	\$	141.5	\$	-
Plus (Less) Operating Surplus		38.3		68.1		(29.8)
Wholesale Customer Refunds from Prior Years		(9.7)		(10.1)		0.4
Interest Earned From Bond Reserve		0.1		0.1		
Prior Year Federal Billing Reconciliation		(6.0)		(6.0)		
DC PILOT Reserve Fund				(7.7)		7.7
DC ROW Reserve Fund				(5.1)		5.1
Cash Used for Capital		(23.7)		(24.3)		0.6
Ending Cash Balance	\$	140.5	\$	156.5	\$	(16.0)
<u>Recommendations</u>						
Additional Refund to Wholesale Customers					\$	0.4
Transfer to DC PILOT Reserve						7.7
Transfer to DC ROW Reserve						5.1
Additional Transfer to PAYGO						0.6
Maintain working capital above target cash bala	nce					16.0
Total Cash Surplus Recommendations					\$	29.8

Attachment B

DC Retail Water and Sewer Rates Committee

Action Items

1A. Approval of proposed volumetric Retail Water rate
Approval of proposed volumetric Retail Sewer rate
Approval of proposed Clean Rivers Impervious Surface Area Charge
Approval of proposed Payment-in-Lieu of Taxes fees

Action Item 1A

FY 2015 Rate & Fee Changes (Effective October 1, 2014)

1. Approval of proposed retail rates metered volumetric water & sewer, DC Clean Rivers IAC and Payment-in-Lieu of Taxes charges and fees:

Water Service Rates

- a. An increase in the rate for retail metered water service from \$3.61 per One Hundred Cubic Feet ("Ccf"), (\$4.83 per 1,000 gallons) to:
 - Residential customers: \$3.88 per Ccf (\$5.19 per 1,000 gallons)
 - Multi-Family customers: \$3.88 per Ccf (\$5.19 per 1,000 gallons)
 - Non residential customers: \$3.88 per Ccf (\$5.19 per 1,000 gallons)

Sewer Service Rates

- b. An increase in the rate for retail sanitary sewer service from \$4.41 per One Hundred Cubic Feet ("Ccf"), (\$5.89 per 1,000 gallons) to:
 - Residential customers: \$4.74 per Ccf (\$6.33 per 1,000 gallons)
 - Multi-Family customers: \$4.74 per Ccf (\$6.33 per 1,000 gallons)
 - Non residential customers: \$4.74 per Ccf (\$6.33 per 1,000 gallons)
- c. An increase in the <u>annual</u> Clean Rivers Impervious Area Charge (IAC) from \$142.20 to \$201.00 per Equivalent Residential Unit (ERU). The charge per ERU will be billed monthly at:
 - Residential customers: \$16.75 for each ERU
 - Multi-Family customers: \$16.75 for each ERU
 - Non residential customers: \$16.75 for each ERU

Right-of-Way Occupancy Fee Pass Through Charge / PILOT Fee

- d. There is no increase in the Right-of-Way fee:
- Residential customers: \$0.17 per Ccf (\$0.22 per 1,000 gallons)

- Multi-Family customers: \$0.17 per Ccf (\$0.22 per 1,000 gallons)
- Non residential customers: \$0.17 per Ccf (\$0.22 per 1,000 gallons)
- e. An increase in the Payment-in-Lieu of Taxes paid to the Office of the Chief Financial Officer (OCFO) of the District of Columbia from \$0.53 per Ccf or (\$0.71 per 1,000 gallons) to:
 - Residential customers: \$0.61 per Ccf (\$0.82 per 1,000 gallons)
 - Multi-Family customers: \$0.61 per Ccf (\$0.82 per 1,000 gallons)
 - Non residential customers: \$0.61 per Ccf (\$0.82 per 1,000 gallons)

Attachment C

FY 2014 Proposed Committee Workplan							
Objective/ <i>Activities</i> /Task	Date of Activity	Completed	Responsible Department				
Develop Realistic Retail Rate Revenue Projections and Alternative Retail Revenue Sources							
a. Propose and establish Retail Rates in FY 2015			Rates and Revenue				
i. Budget and Rate Proposal Briefing following Board meeting	November 7, 2013	√					
ii. RRC Committee recommendation	November 19, 2013	\checkmark					
iii. Board approval iv. Publish Proposed Rates in DCMR	December 2013 January 17, 2014	√ √	General Counsel				
v. Public Outreach vi. Public Hearing vii. Committee recommendation on FY 2015 rates viii. Board Approval on FY 2015	April 2014 May 14, 2014 July 22, 2014 September 2014	√ √ √	External Affairs Board Secretary				
rates ix. Publish Final Rates in DCMR	September 2014		General Counsel				
DC Water Affordability							
a. CAP & SPLASH Updates			Rates and Revenue				
(Expansion and/or methodology) i. Explore CAP water conservation	January 28, 2014	V	Customer Service				
options ii. Explore SPLASH options b. Negotiation with EPA over CSO	January 28, 2014	V	Customer Service				
Consent Decree i. Integrated Planning Framework (IPF) Overview of Affordability	March 25, 2014	V	DETS				
			1				
2015 Cost of Service Study Water & Sewer							
a. Rate Structure Alternatives b. Customer Consumption Analysis c. Development Impact Fee	March 25, 2014 Fall 2014 Fall 2014	V	Rates and Revenue Rates and Revenue Rates and Revenue				

FV 201/	Proposed Committee	Workplan	
Objective/Activities/Task	Date of Activity	Completed	Responsible Department
4 2045 0 4 4 0 4 1 5 1			Jopaninoni
4. 2015 Cost of Service Study Fire Protection Fee			
a. Fire Protection Fee COS	October 2014		Rates and Revenue
5. Delinquent Accounts			
a. Soldiers Home Negotiations	Monthly		General Counsel
			1
6. Strategic Plan			
 a. Develop Alternative Revenue Sources and Achieve Realistic Revenue Projections (DC Water Strategic Plan Framework) i. Identify and evaluate potential revenue generating initiatives annually 	On-going updates to Committee		Rates and Revenue
7 DOOLO EV 0044 Elvever			
7. DCGIS FY 2014 Flyover	F # 0044		
a. Update Committee on FY 2014 Flyovers	Fall 2014		Customer Service



Attachment D

D.C. WATER AND SEWER AUTHORITY BOARD OF DIRECTORS RETAIL WATER & SEWER RATES COMMITTEE MEETING

TUESDAY, September 23, 2014; 9:30 a.m. AGENDA

Call to Order Committee Chairman

Monthly Updates Chief Financial Officer

Committee Workplan Chief Financial Officer

Other Business Chief Financial Officer

Agenda for October 23, 2014 Joint Committee Meeting Committee Chairman

Adjournment

^{*}Detailed agenda can be found on DC Water's website at www.dcwater.com/about/board_agendas.cfm