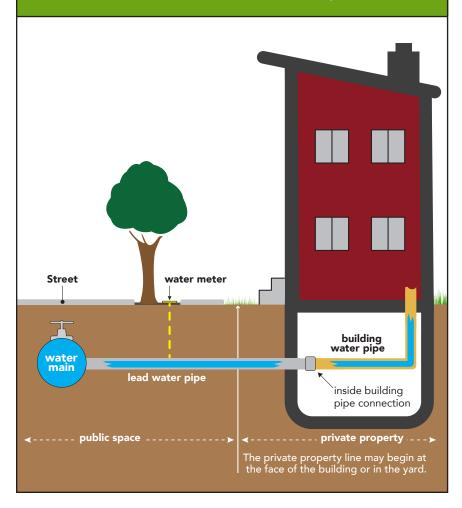
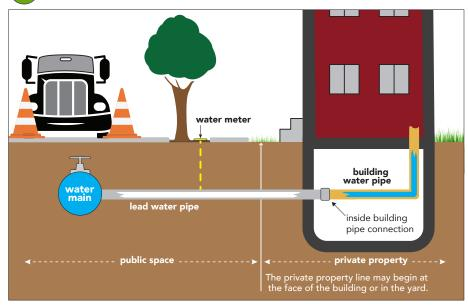


DC Water Lead Water Pipe Replacement Program

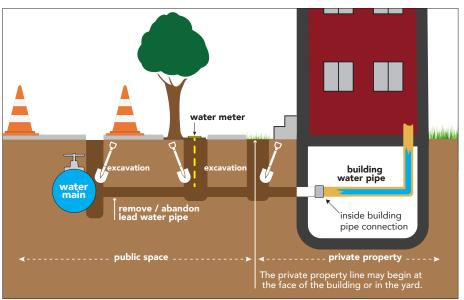
Understanding what the DC Water Contractor will do in four steps.



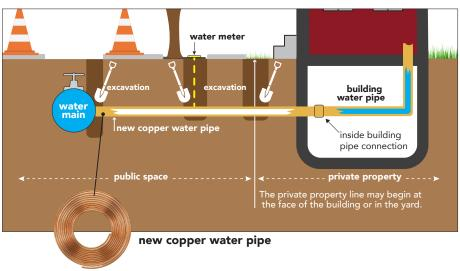
Turn off the water service to your home for about eight (8) hours



Dig down near District water main, meter and property line and remove / abandon your lead water pipe from the watermain in the street, through your building wall or floor, to the pipe connection in your building.



Install a new copper water pipe from the District water main in the street to your building, through the wall where the pipe comes in and connect it to the water pipe in your building.



Turn on water, fill holes, restore area, and flush water from an outside hose connection, if possible.

